

# Air Transportation and the Environment

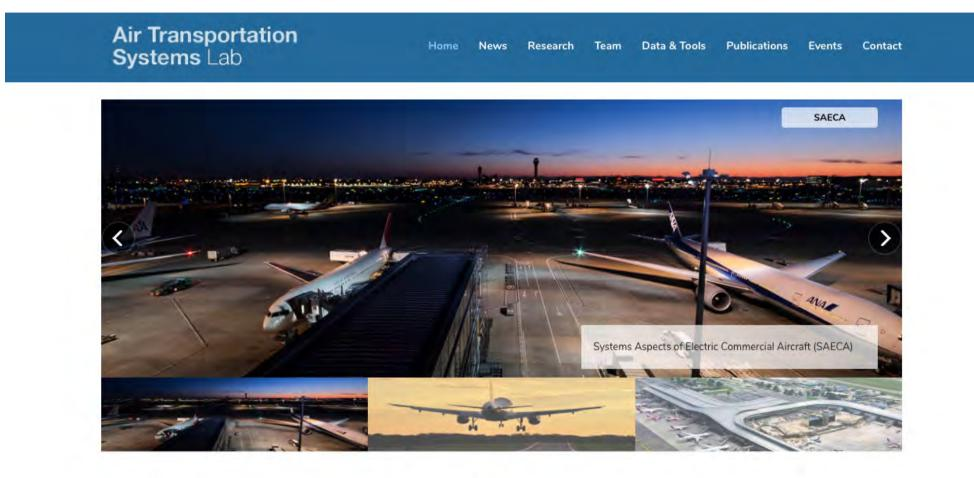
Andreas W. Schäfer (a.schafer@UCL.AC.UK)

Air Transportation Systems Laboratory, UCL Energy Institute, University College London

66<sup>th</sup> LCA Discussion Forum

LCA of Mobility solutions: approaches and findings Wednesday, 30 August 2017, ETH Zürich, Alumni Pavilion

#### www.ATSLab.org



#### **About Air Transportation Systems Lab**

Air transportation is a vital enabler of growth in the economy and quality of life through empowering trade and tourism. At the same time, its large and still growing scale generates undesirable effects, such as air traffic delays and environmental impacts at the local, regional, and global level. Emerging from the Institute for Aviation and the Environment at the University of Cambridge, the Air Transportation Systems Laboratory at University College London (UCL) explores the interaction between air transportation, the economy, and the environment.

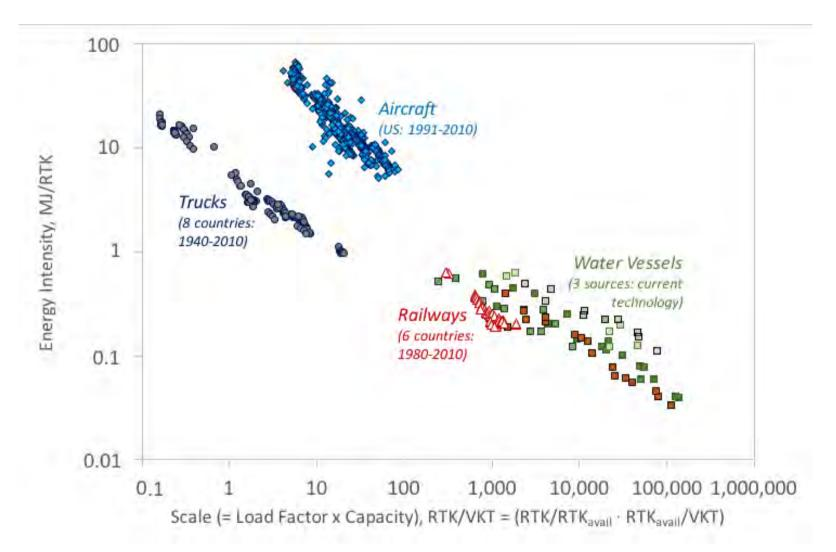


# What Makes Air Transportation Different?

- Comparatively small share in CO<sub>2</sub> emissions (≈ 2.5%) but high growth in demand (≈ 5.3%/yr) and fuel use (≈ 3.6%/yr, since 1980)
- Warming impact of non-CO<sub>2</sub> emissions ≈ CO<sub>2</sub> emissions
- Aircraft noise and LAQ are additional, important concerns
- (Potentially) higher energy intensity than surface modes
- Significantly reducing emissions more challenging
  - Saving fuel imperative for industry survival
  - Numerous design trade-offs under binding environmental constraints
  - □ Reliance on high-energy density fuels → limited opportunities for fuel switching
  - Very high capital intensity



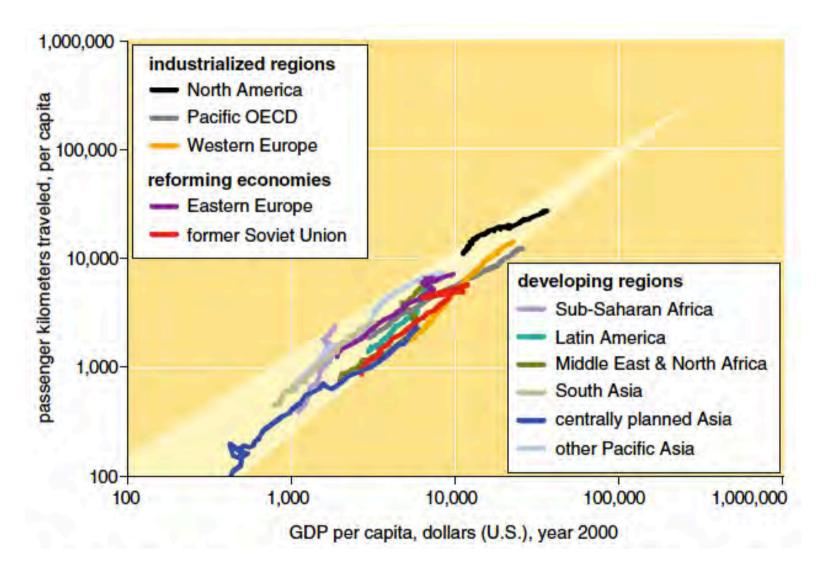
# Energy Intensity and Systems Scale



## Total Passenger Mobility Growth (1950-2005)

**Air Transportation** 

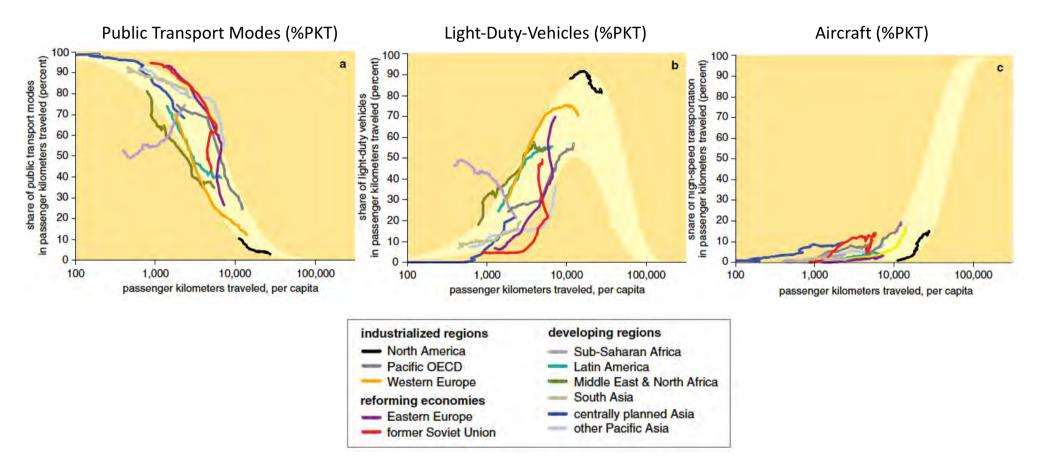
Systems Lab



**UCL** 

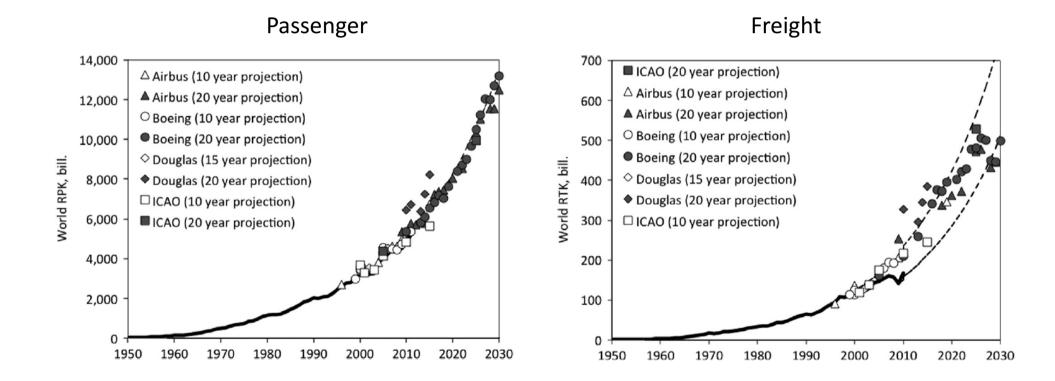


#### Shift Toward Faster Modes (1950-2005)



#### Air Transportation Systems Lab

## Air Transportation Demand Projections




Schäfer A., Waitz I.A., 2014. Air Transportation and the Environment, Transport Policy 34:1-4.

**UCL** 



 $= CO_2 EF \frac{Q \cdot SFC}{PAX \cdot V \cdot L/D} \frac{W_F}{ln(W_0/(W_0 - W_F))}$  $CO_2$ 



Louis Charles Breguet pilotant son premier aéroplane (Breguet I) en juin 1909 à La Brayelle près de Douai. (Musée de l'Air).

In equation (1), CO<sub>2</sub>EF is the CO<sub>2</sub> emissions factor (87.6 gCO<sub>2</sub> MJ<sup>-1</sup> for Jet A-1 fuel on a life cycle basis, that is, after accounting for upstream emissions with respect to crude oil extraction, transportation, refining, jet fuel distribution and storage, which represent around 21% of the fuel carbon-related CO<sub>2</sub> emissions<sup>14</sup>), Q is the fuel's lower heating value (42.8 MJ kg<sup>-1</sup> for jet fuel), SFC is the engine-specific fuel consumption (fuel burn per unit thrust), PAX is the number of passengers, V is the aircraft speed, L/D is the lift-to-drag ratio,  $W_{\rm F}$  is the fuel weight before takeoff, and  $W_0$  is the aircraft weight at takeoff. Hence, aircraft CO<sub>2</sub> intensity can be reduced through fuels containing less carbon on a life cycle basis, higher engine efficiency, a larger number of passengers, higher aerodynamic efficiency, and a lower structural weight (a smaller  $W_0 - W_F$ ). Note that the variables in equation (1) are interrelated. Thus, changing one variable will lead to changes in others, typically offsetting part of the impact on CO<sub>2</sub>/RPK.

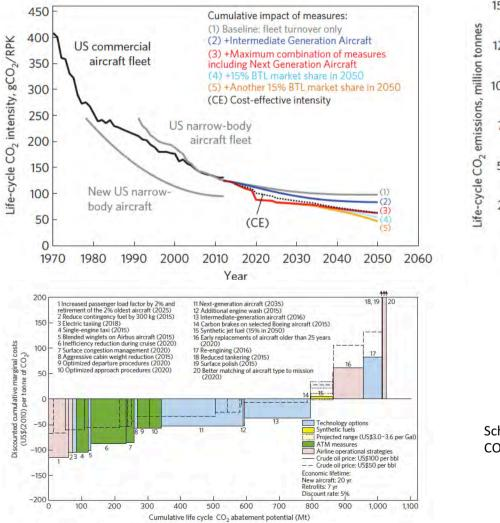


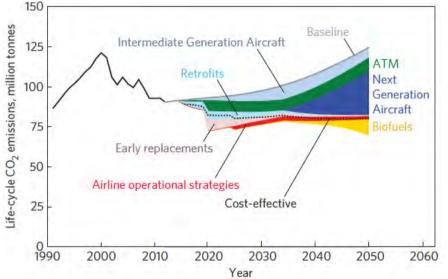
# Costs of Mitigating CO<sub>2</sub> Emissions

- US Domestic Air Transportation Market
- Narrowbody A/C (B737, A320, Bombardier CSeries)
  - 55% of departures
  - 60% of commercial A/C fleet
  - 75% of fuels and CO<sub>2</sub>
  - 80% of RPK
- 20+1 CO<sub>2</sub> mitigation measures
  - Technology retrofits and new aircraft
  - Synthetic cellulosic biomass-based fuels
  - Operational measures (ground and air)
  - Airline business strategies (incl. early retirement)

#### CO<sub>2</sub> Intensity, Mitigation Costs, and Stabilization Wedges

(US domestic air transportation, narrow body aircraft)



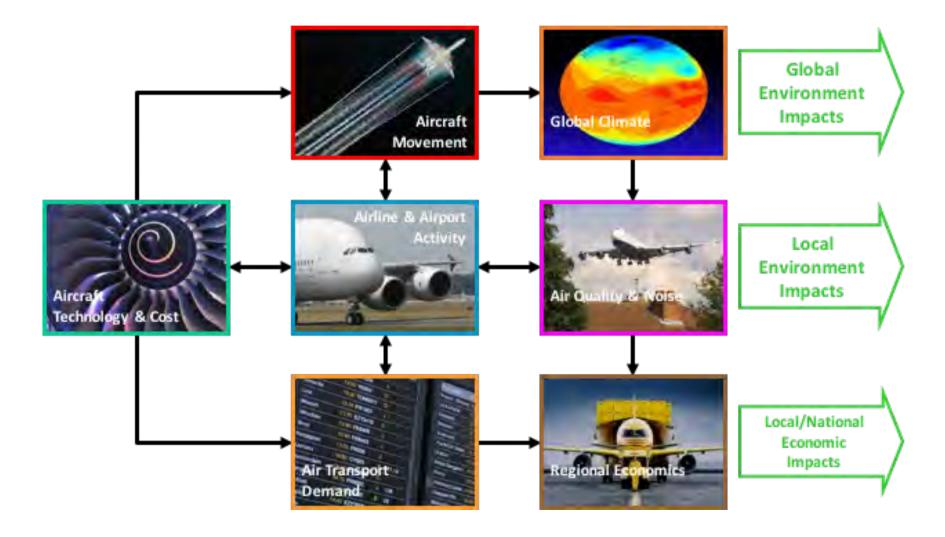


Schäfer A.W., Evans A., Reynolds T.G., Dray L., 2015. Costs of mitigating  $CO_2$  Emissions from Passenger Aircraft, Nature Climate Change, Dec.

**UCL** 

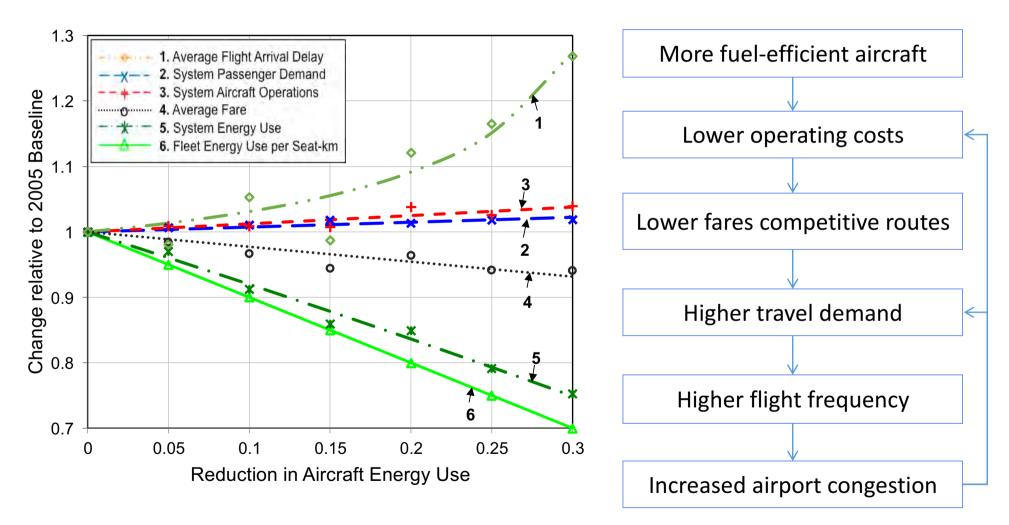
**UCL** 

# **Open Source Aviation Integrated Model**





### The Rebound Effect in Aviation



AD Evans, Schäfer A, 2013. The Rebound Effect in the Aviation Sector, Energy Economics 36:158–165.

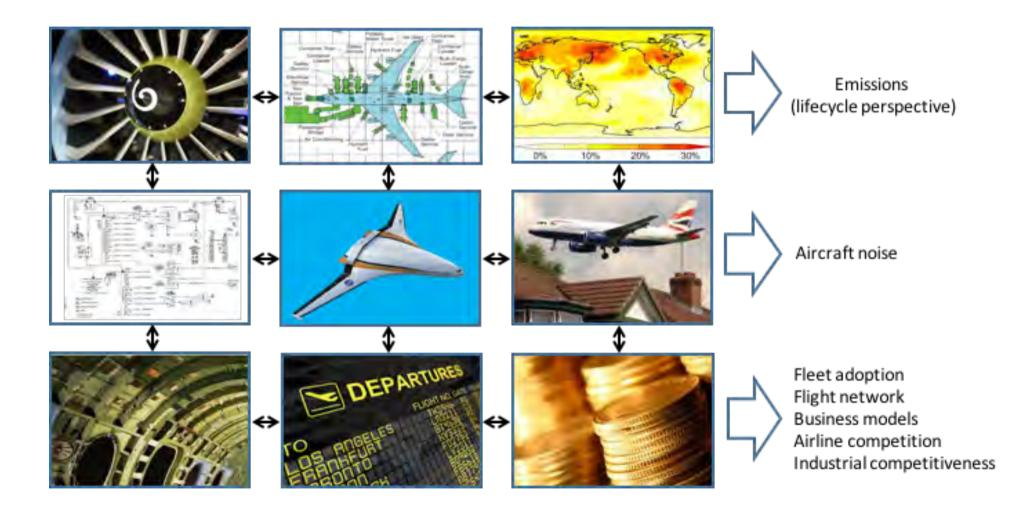


# Other Model Applications

- Environmental and economic implications various carbon tax schemes (recycling, transfers to less developed countries, etc.)
- ACCLAIM: Simulate the local and global implications (air transportation system, economic, environmental) from expanding airport capacity at any airport, world-wide (*in progress*)
- Understanding the environmental impact of (hybrid-) electric aircraft on air transportation related GHG emissions (*in progress*)
- Others, see publications section of website



### Electric Aircraft Ecosystem



## Projected Electric Aircraft Network (2050)

